

А

form: A4mmXLc

PDS: Rev :F 3

STATUS:Released

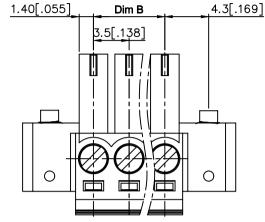
Printed: Sep 014 2011

Copyright FCI.

FClconnect.com

FC

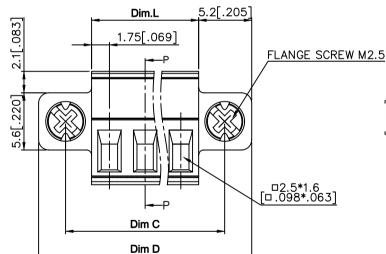
		1	2
PRODUCT NUMBER	SERIES NAME		PITCH
20020000-CXXXXXXLF	01-350		3.50 mm

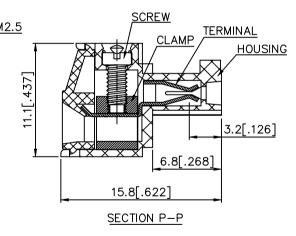


N= NUMBER OF POLES

Dim L	N*3.5[.138]
Dim B	(N-1)X3.5[.138]
Dim C	(N-1)X3.5[.138]+8.6[.339]
Dim D	N*3.5[.138]+10.4[.409]

Poles	Tolerance
2P-6P	±0.15[.006]
7P-12P	±0.20[.008]
13P-18P	±0.25[.010]
19P-24P	±0.30[.012]





mat'l. code						surface tolerance ASME Y14.5 ASME Y14.5					projection product family TERMINAI							BL O												
ASME 114.3 ASME 114.3									.5 spec	ified)€	7	title	e						DLU										
F						angl	angles c X.±0.5[.020					_	MM INCH		TERMINAL BLOCK PLUGGABLE, PLUG, SIGNAL, W/FLANGE															
						X.Ŧ	1.	• X.XX±0.1[.				sca	contact up side																	
						dr	WEN	DY C	HEN	IEN 042310						j no			sheet 2 of 3											
						engr					042310 042310											A4								
						chr	GAR	Y HS																						
						appd	JOSI	EPH	HSIA	A 042310		042310		042310		042310			-		typ	е				CUST	OMER	Dra	wing	В
she	et	revi	sion																					D						
ind	ex	she	et																											
			PDS: Rev :F 3 STATU									S:R	elea	sed		Pr	inte	d: S	ep (14 2	011									

3|

4

В

А

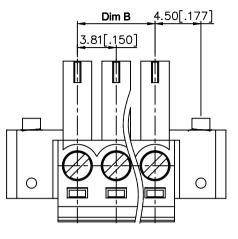
form: A4mmXLc

1

2

FClconnect.com

FC

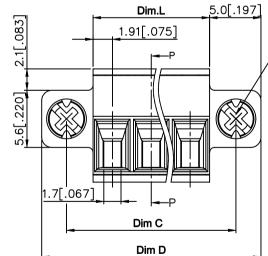


N=	NUMBER	OF	POLES
	NOWDER	0	I OLLO

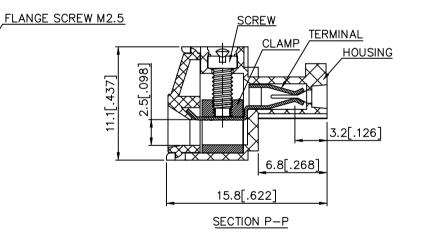
Dim L	N*3.81[.150]
Dim B	(N-1)X3.81[.150]
Dim C	(N-1)X3.81[.150]+9.0[.354]
Dim D	N*3.81[.150]+10.08[.397]

31

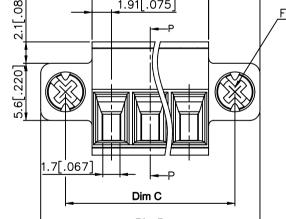
Poles	Tolerance
2P-6P	±0.15[.006]
7P-12P	±0.20[.008]
13P-18P	±0.25[.010]
19P-24P	±0.30[.012]



1



mat'l. code					ASME	Surface tolerance ASME Y14.5 ASME Y14.5 tolerances unless otherwise spe					pro	<u> </u>	ion 1	product family TERMINAL BLOCK								СК
ltr	ecn	no	dr	date	tolera	inces	unle	ss oth	erwise	e spec	ifie	ット	\neg	title	e							
F					angl	esu	s 2 X.±0.5[.020					MM INCH	Ţ	TERMINAL BLOCK PLUGGABLE, PLUG, SIGNAL, W/FLANGE								IGE
					X.Ŧ	11	Х.	X.XX±0.1[.004			sca	le		CONTACT UP SIDE								
					dr	WEN	IDY C	DY CHEN)N HSU (HSIEH		310				dwg	j no)		sheet 3 of 3				size
					engr chr											2	20020000					A4
					appd				042310		`		Į	typ	е			CUSTOMER Dr				wing
she	sheet revision																					
ind	index sheet																					
	PDS: Rev :F 3 STATL								S:R	elea	sed		Pr	inte	d: S	iep ()1 4 2					



form: A4mmXLc

А

В

4

Printed: Sep 014 2011

2