

GRF4004

Broadband LNA/Linear Driver Tuning Range: 0.1—3.8 GHz



Features

Reference: 5V/135mA /2.5 GHz

EVB NF: 0.95 dB

Gain: 12.5 dB

OP1dB: 26.7 dBm

OIP3: 42.3 dBm

Flexible Bias Voltage and Current

Process: GaAs pHEMT

Applications

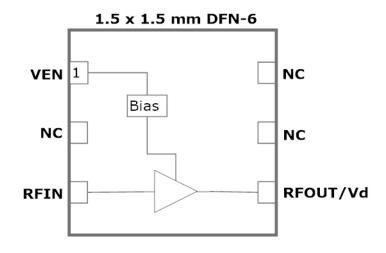
- Linear Driver Amplifier
- Small Cells and Cellular Repeaters
- Distributed Antenna Systems
- First Stage LNA
- Microwave Backhaul

Product Description

The GRF4004 is a broadband low noise gain block designed for small cell, wireless infrastructure and other high performance applications. With simple external matching, it exhibits outstanding broadband NF, linearity and return losses over wide fractional bandwidths with a single match.

Configured as a first stage LNA, linear driver or cascaded gain block, GRF4004 offers high levels of reuse both within a design and across platforms. The device is operated from a supply voltage (V_{DD}) of 1.8 to 5.0V. I_{DDQ} can be adjusted over a wide range for optimal efficiency and linearity.

Consult with the GRF applications engineering team for custom tuning/evaluation board data and device sparameters.





GRF4004

Broadband LNA/Linear Driver Tuning Range: 0.1—3.8 GHz

Absolute Ratings:

Parameter	Symbol	Min.	Max.	Unit
Supply Voltage	V _{DD}	0	6.0	V
RF Input Power: (Load VSWR < 2:1; V _D : 5.0 volts)	P _{IN MAX}		20	dBm
Operating Temperature (Package Heat Sink)	Т _{АМВ}	-40	105	°C
Maximum Channel Temperature (MTTF > 10^6 Hours)	Тмах		170	°C
Maximum Dissipated Power	P _{DISS MAX}		800	mW
Electrostatic Discharge:				
Charged Device Model:	CDM	1500		V
Human Body Model:	НВМ	250		V
Storage:				
Storage Temperature	T _{STG}	-65	150	°C
Moisture Sensitivity Level	MSL		1	



Caution! ESD Sensitive Device



Exceeding Absolute Maximum Rating conditions may cause permanent damage to the device.

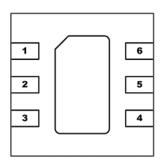
Note: For package dimensions and manufacturing information, see the Guerrilla-RF.com website for the following document located on the GRF4004 landing page: Manufacturing Note—MN-001 Product Tape and Reel, Solderability and Package Outline Specification.

Link to manufacturing note



Broadband LNA/Linear Driver Tuning Range: 0.1—3.8 GHz

Pin Out (Top View)



Pin Assignments:

Pin	Name	Description	Note
1	VENABLE	Enable Voltage Input	Venable < 0.1 volts turns the device off. Venable and series resistor control the device Iddq.
2	NC	No Connect or Ground	No internal connection to die
3	RF_In	LNA RF input	An external DC blocking cap must be used.
4	RF_Out	LNA RF output	V_{DD} must be applied through a choke to this pin.
5	NC	No Connect or Ground	No internal connection to die
6	NC	No Connect or Ground	No internal connection to die
PKG BASE	GND	Ground	Provides DC and RF ground for LNA, as well as thermal heat sink. Use multiple ground vias beneath the package for optimal RF and thermal performance



Broadband LNA/Linear Driver Tuning Range: 0.1—3.8 GHz

Nominal Operating Parameters:

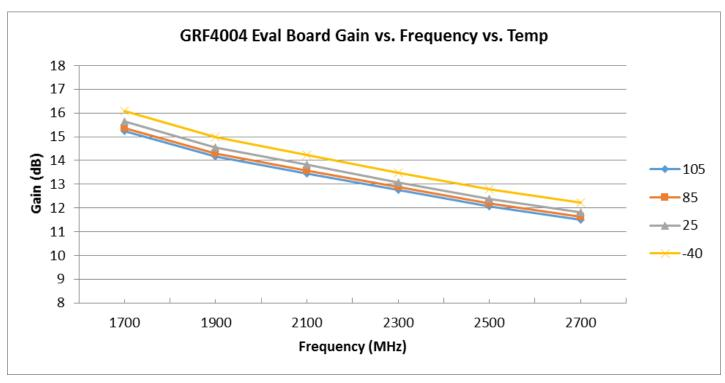
Parameter	Symbol	Specification			Unit	Condition	
Falailletei		Min.	Тур.	Max.	Ullit	Condition	
Test Frequency	F _{TEST}		2500		MHz	$V_{DD} = 5.0 \text{ V}, T_A = 25 ^{\circ}\text{C}$	
Gain	S21	11.5	12.5		dB		
Evaluation Board Noise Figure	NF		0.95	1.15	dB	Incudes Board Losses	
Output 1dB Compression Power	OP1dB	25.2	26.7		dBm		
Output 3rd Order Intercept	OIP3		42.3		dBm	+2.0 dBm P _{ουτ} per tone at 2 MHz Spacing (2499 and 2501 MHz)	
Switching Rise Time	T _{RISE}		300		ns		
Switching Fall Time	T _{FALL}		300		ns		
Supply Current	I _{DD}	108	135	162	mA	Adjustable for optimal IP3	
Leakage Current	ILEAKAGE		1.0	10	uA	Vdd: 5.0V; Venable: 0.0V	
Thermal Data							
Thermal Resistance: (Infra-Red Scan)	Θјс		100		°C/W	On standard Evaluation Board	
Channel Temperature @ +85 C Reference (Package heat sink)	TCHANNEL		153		°C	V _{DD} : 5.0 V; I _{DDQ} : 135 mA; No RF; P _{DISS} : 675 mW	

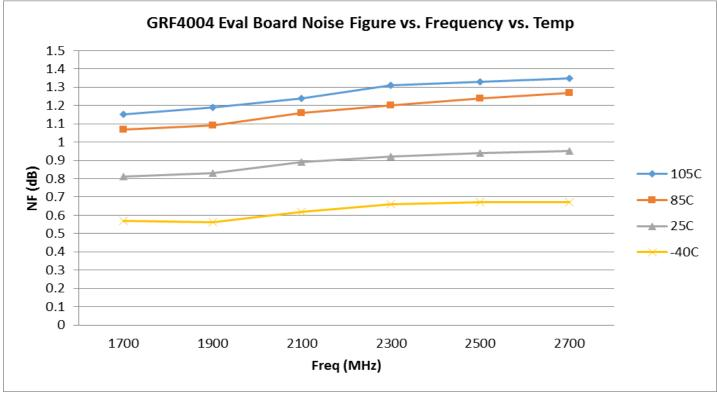




Broadband LNA/Linear Driver Tuning Range: 0.1—3.8 GHz

GRF4004 Evaluation Board Data:

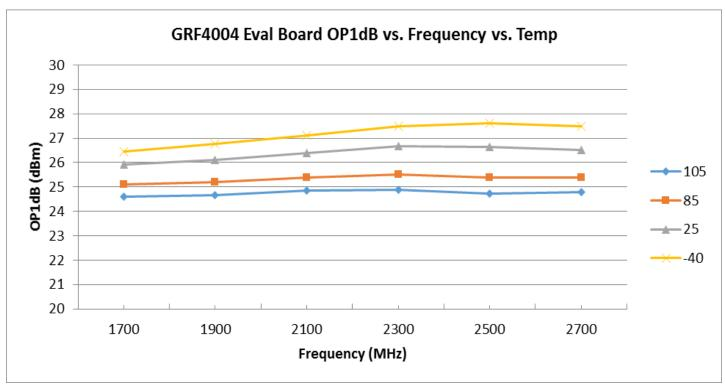


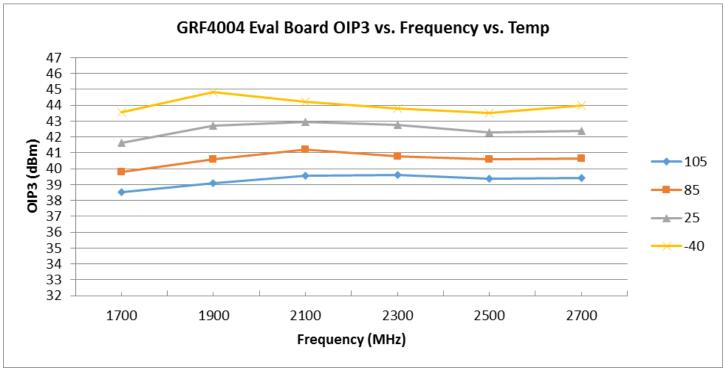




Broadband LNA/Linear Driver Tuning Range: 0.1—3.8 GHz

GRF4004 Evaluation Board Data:



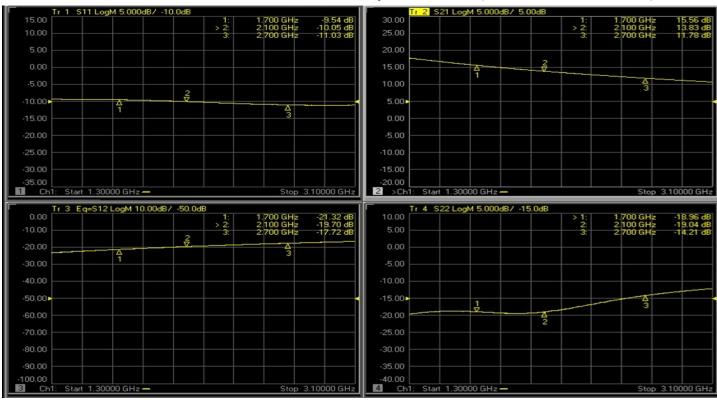


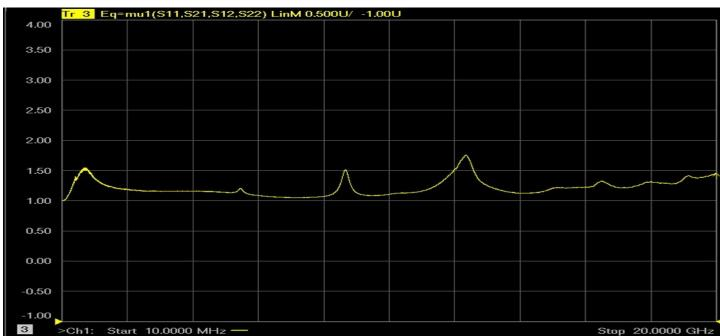


Broadband LNA/Linear Driver Tuning Range: 0.1—3.8 GHz

GRF4004 Evaluation Board S-Pars and Stability Mu Factor: (1.7 — 2.7 GHz Match)

GUERRALLA RE



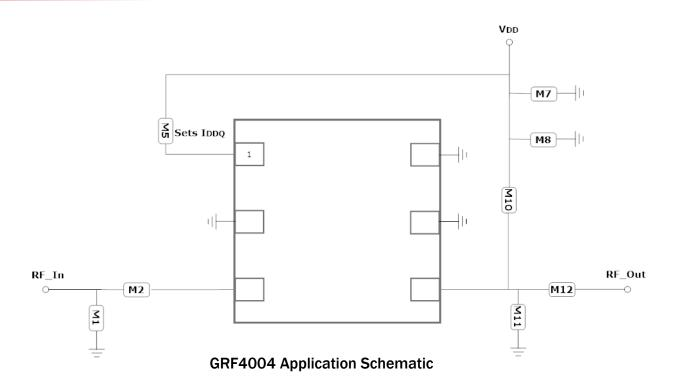


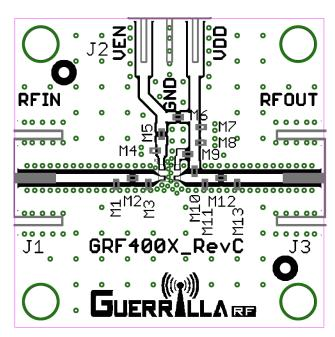
Note: Mu factor >= 1.0 implies unconditional stability.





Broadband LNA/Linear Driver Tuning Range: 0.1—3.8 GHz





GRF400X Evaluation Board Assembly Diagram



Revision Date: 03/07/17

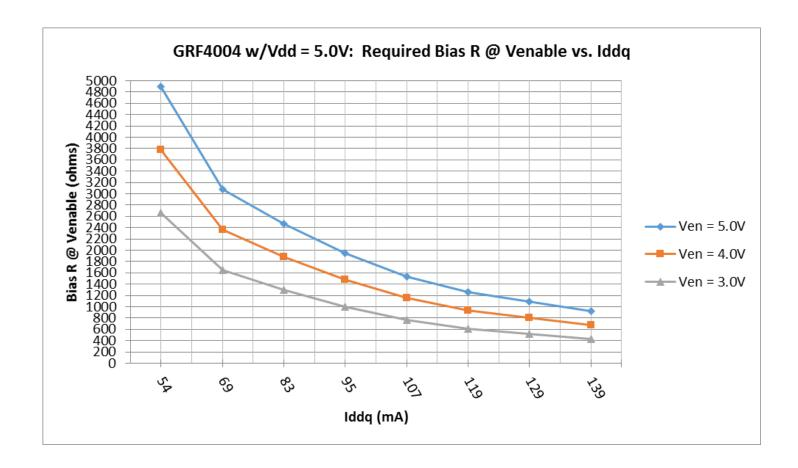
Released

GRF4004

Broadband LNA/Linear Driver Tuning Range: 0.1—3.8 GHz

GRF4004 Standard Evaluation Board BOM: (1.7 to 2.7 GHz Tune)

Component	Туре	Manufacturer	Family	Value	Package Size	Substitution
M1	Inductor	Coilcraft	HPA	8.2 nH	0402	ok
M2	Capacitor	Murata	GJM	3.0 pF	0402	ok
M5 (See curves)	Resistor: 5%	Various	-	_	0402	ok
M7	Capacitor	Murata	GRM	0.1 uF	0402	ok
M8	Capacitor	Murata	GRM	27 pF	0402	ok
M10	Inductor	Coilcraft	НРА	18.0 nH	0402	ok
M11	Capacitor	Murata	GJM	1.0 pF	0402	ok
M12	Capacitor	Murata	GJM	15 pF	0402	_





GRF4004

Broadband LNA/Linear Driver Tuning Range: 0.1—3.8 GHz

Data Sheet Release Status:	Notes
Advance	S-parameter and NF data based on EM simulations for the fully packaged device using foundry supplied transistor s-parameters. Linearity estimates based on device size, bias condition and experience with related devices.
Preliminary	All data based on evaluation board measurements in the Guerrilla RF Applications Lab.
Released	All data based on device qualification data. Typically, this data is nearly identical to the data found in the preliminary version. Max and min values for key RF parameters are included.

Information in this datasheet is specific to the Guerrilla RF, Inc. ("Guerrilla RF") product identified.

Revision Date: 03/07/17

This datasheet, including the information contained in it, is provided by Guerrilla RF as a service to its customers and may be used for informational purposes only by the customer. Guerrilla RF assumes no responsibility for errors or omissions on this datasheet or the information contained herein. Information provided is believed to be accurate and reliable, however, no responsibility is assumed by Guerrilla RF for its use, nor for any infringement of patents, or other rights of third parties, resulting from its use. Guerrilla RF assumes no liability for any datasheet, datasheet information, materials, products, product information, or other information provided hereunder, including the sale, distribution, reproduction or use of Guerrilla RF products, information or materials.

No license, whether express, implied, by estoppel, by implication or otherwise is granted by this datasheet for any intellectual property of Guerrilla RF, or any third party, including without limitation, patents, patent rights, copyrights, trademarks and trade secrets. All rights are reserved by Guerrilla RF.

All information herein, products, product information, datasheets, and datasheet information are subject to change and availability without notice. Guerrilla RF reserves the right to change component circuitry, recommended application circuitry and specifications at any time without prior notice. Guerrilla RF may further change its datasheet, product information, documentation, products, services, specifications or product descriptions at any time, without notice. Guerrilla RF makes no commitment to update any materials or information and shall have no responsibility whatsoever for conflicts, incompatibilities, or other difficulties arising from any future changes.

GUERRILLA RF INFORMATION, PRODUCTS, PRODUCT INFORMATION, DATASHEETS AND DATASHEET INFORMATION ARE PROVIDED "AS IS" AND WITHOUT WARRANTY OF ANY KIND, WHETHER EXPRESS, IMPLIED, STATUTORY, OR OTHERWISE, INCLUDING FITNESS FOR A PARTICULAR PURPOSE OR USE, MERCHANTABILITY, PERFORMANCE, QUALITY OR NON-INFRINGEMENT OF ANY INTELLECTUAL PROPERTY RIGHT; ALL SUCH WARRANTIES ARE HEREBY EXPRESSLY DISCLAIMED. GUERRILLA RF DOES NOT WARRANT THE ACCURACY OR COMPLETENESS OF THE INFORMATION, TEXT, GRAPHICS OR OTHER ITEMS CONTAINED WITHIN THESE MATERIALS. GUERRILLA RF SHALL NOT BE LIABLE FOR ANY DAMAGES, INCLUDING BUT NOT LIMITED TO ANY SPECIAL, INDIRECT, INCIDENTAL, STATUTORY, OR CONSEQUENTIAL DAMAGES, INCLUDING WITHOUT LIMITATION, LOST REVENUES OR LOST PROFITS THAT MAY RESULT FROM THE USE OF THE MATERIALS OR INFORMATION, WHETHER OR NOT THE RECIPIENT OF MATERIALS HAS BEEN ADVISED OF THE POSSIBILITY OF SUCH DAMAGE.

Customers are solely responsible for their use of Guerrilla RF products in the Customer's products and applications or in ways which deviate from Guerrilla RF's published specifications, either intentionally or as a result of design defects, errors, or operation of products outside of published parameters or design specifications. Customers should include design and operating safeguards to minimize these and other risks. Guerrilla RF assumes no liability or responsibility for applications assistance, customer product design, or damage to any equipment resulting from the use of Guerrilla RF products outside of stated published specifications or parameters.